Technical Data for Alicat BIO-Series Mass Flow Meters

10 sccm of Full Scale through 20 slpm of Full Scale

Standard Specifications (Contact Alicat for available options.)

SENSOR PERFORMANCE				
Mass Flow Accuracy at calibration conditions ¹	± 0.6% of Reading	16.7% - 100% of Full Scale Range		
	$\pm0.1\%$ of Full Scale	0% - 16.7% of Full Scale Range		
Repeatability (2σ)	± (0.1% of Reading + 0.02% of Full Scale)			
Flow Measurement Range	0.01% - 100% of full scale			
Temperature Sensitivity	Mass Flow Zero Shift: ± 0.01% of Full Scale per °C from tare temperature Mass Flow Span Shift: ± 0.01% of Reading per °C from 25°C			
Pressure Sensitivity	Mass Flow Zero Shift: \pm 0.01% of Full Scale per atm from tare pressure Mass Flow Span Shift: \pm 0.1% of Reading / atm from calibration pressure			
Operating Temperature Range	-10 to 60°C (consult Alicat for expanded range)			
Temperature Accuracy	± 0.75°C			
Operating Pressure Full Scale	160 PSIA (consult Alicat for additional options)			
Pressure Accuracy	Above 1 atm: ± 0.5% of Reading	Below 1 atm: ± 0.07 PSIA		
Typical Sensor Response Time	< 10 ms (Adjustable)			
Typical Warm-Up Time	<1s			

¹ Stated accuracy is after tare under equilibrium conditions. Extreme gas behavior (especially near state boundaries) can introduce additional flow uncertainties. Consult Alicat if higher accuracy is required.

MECHANICAL		
Minimum Operating Pressure	11.5 PSIA common mode pressure (consult Alicat for lower operating pressures) Differential pressure must exceed model pressure drop, see below for details	
Maximum Operating Pressure	Damage possible above 175 PSIA common mode pressure Damage possible above 75 PSID differential pressure	
Ingress Protection	IP40 (consult Alicat for additional options)	
Humidity Range	0 to 95% non-condensing	
Dimensions, pressure drop, weight, and process connection specifications are listed on mechanical drawing pages		

CONTROL AND COMMUNICATIONS			
Analog I/O	0-5 VDC Serial and Modbus RTU only		
Digital I/O Options	DeviceNet, EtherCAT, EtherNet/IP, Modbus RTU over RS-232, Modbus RTU over RS-485, Modbus TCP/IP, Profibus, RS-232 Serial, RS-485 Serial		
Electrical Connection	8 pin M12 or Protocol Dependent		
Power Requirements ²	12-24 VDC, 325 mA min.		
Data Update Rate ²	Serial: 40 Hz at 19200 baud	Analog: 1000 Hz	
Display Update Rate	10 Hz		
Analog Signal Accuracy	± 0.1% of Full Scale additional uncertainty		

² Consult the individual operating bulletins for specific industrial protocol power requirements and data transmission specifications.

FEATURES		
STP Reference Conditions	25°C and 1 atm (Default), user configurable	
NTP Reference Conditions	0°C and 1 atm (Default), user configurable	
Color TFT Display with integrated touchpad	Simultaneously displays Mass Flow, Volumetric Flow, Pressure and Temperature	
Gas Select™	98 user selectable gases stored internally. Each gas optimized to match NIST's REFPROP 10 gas property calculations across the operating temperature and pressure ranges for highest accuracy.	
COMPOSER™	Allows 20 user definable gas mixes Up to 5 constituent gases per mix, down to percentages of 0.01%	

Wetted Materials

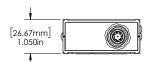
FLOW BODY WETTED MATERIALS	OPTION	SENSOR WETTED MATERIALS
316L Stainless Steel, USP VI FDA Certified Viton Elastomers	A	316L Stainless Steel
ASME BPE-2016 Compliance Requires Sensor A	В	Polyamide, Alumina, Ceramic, Glass, Gold, Silicon, Nylon, Delrin, Heat Cured Epoxy, RTV, Silicone
Each meter has 2 parts: Flow body and Sensor		

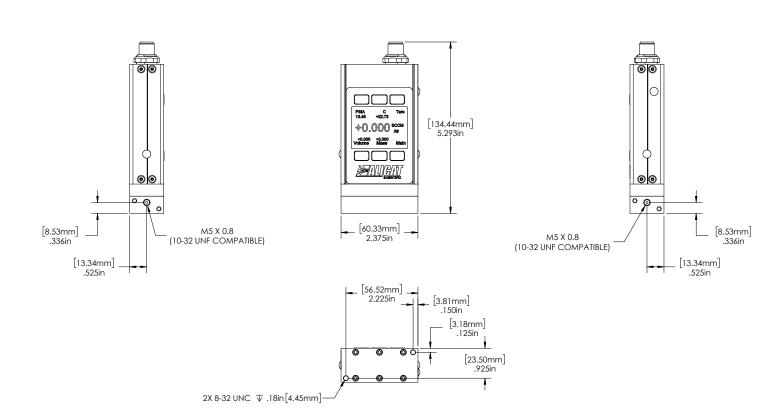
DOC-SPECS-BIOM-MID 1 REV 0, July 19, 2019

Product Mechanical Drawings and Dimensions

BIO-Series

- 0 10 sccm
- 0 20 sccm
- 0 50 sccm





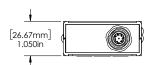
Flow Range Specific Specifications

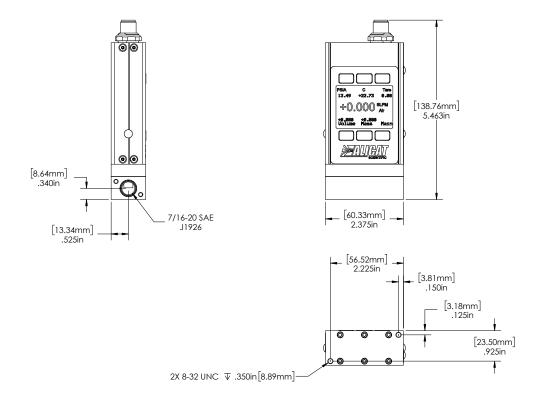
FULL SCALE FLOW MASS METER	PRESSURE DROP AT FS FLOW (PSID) VENTING TO ATMOSPHERE ³	PHYSICAL DIMENSIONS ⁴	APPROXIMATE WEIGHT	PROCESS CONNECTIONS ⁵
10 sccm to 50 sccm	1.0	5.3"H x 2.4"W x 1.1"D	0.8 lb	M-5 (10-32) Female ⁶

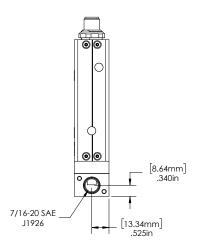
- 3 Lower pressure drops available, please see our WHISPER-Series mass flow controllers at www.alicat.com/whisper.
- 4 See drawings for metric equivalents.
- $5\ Additional\ process\ connections\ available\ on\ request.\ Consult\ Alicat\ for\ more\ information.$

Product Mechanical Drawings and Dimensions

BIO-Series	
0 – 100 sccm	0 – 1 slpm
0 – 200 sccm	0 – 2 slpm
0 – 500 sccm	0 – 5 slpm
	0 – 10 slpm
	0 – 20 slpm







Flow Range Specific Specifications

FULL SCALE FLOW MASS METER	PRESSURE DROP AT FS FLOW (PSID) VENTING TO ATMOSPHERE ³	PHYSICAL DIMENSIONS ⁴	APPROXIMATE WEIGHT	PROCESS CONNECTIONS ⁵
100 sccm to 20 slpm	1.0	5.5"H x 2.4"W x 1.1"D	1.0 lb	7/16-20 SAE4

- $3\ Lower\ pressure\ drops\ available,\ please\ see\ our\ WHISPER-Series\ mass\ flow\ controllers\ at\ www.alicat.com/whisper.$
- 4 See drawings for metric equivalents.
- $5\ Additional\ process\ connections\ available\ on\ request.\ Consult\ Alicat\ for\ more\ information.$

Product Model Number Configuration

